GCSE Physical Education Component 1 Part 3 Revision Booklet

- Health and fitness
- Principles of training
- Long term effects of training
- How to optimise training and prevent injury
- Effective use of warm-up and cool-down
- Use of data



	Health and Fitness		
Topic Number	Description	Pre Revision	Post revision
3.1.1	Definitions of:		
3.2.1	Components of fitness and the relative importance of these components in physical activity and sport:		
3.2.2	Fitness tests: the value of fitness testing, the purpose of specific fitness tests, the test protocols, the selection of the appropriate fitness test for components of fitness and the rationale for selection		
3.2.3	Collection and interpretation of data from fitness test results and analysis and evaluation of these against normative data tables		
3.2.4	 Fitness tests for specific components of fitness: cardiovascular fitness - Cooper 12-minute tests Harvard Step Test strength - grip dynamometer, muscular endurance - one-minute sit-up, one-minute press-up speed - 30m sprint power - vertical jump, flexibility - sit and reach 		
3.2.5	How fitness is improved - see section 3.3.1-3.3.3		

		_
Areas of Strength		
Areas to revise		
•		

Health and Fitness

You need to know the differences between these terms:

- Fitness
- Health
- Exercise
- Performance

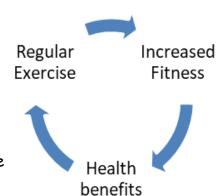
Component	Definition	Explanation
Fitness	'The ability to meet the demands of the environment'	Are you fit enough to do your everyday tasks in your everyday life. e.g. the fitness needed to be a window cleaner to that of an office worker
Health	'A state of complete emotional, physical and social wellbeing ant not merely the absence of disease and infirmity'	Not only are you free from disease and infirmity you are socially active, physically fit and have no emotional problems such as stress
Exercise	'A form of activity done to maintain and improve health or physical fitness, it is not competitive sport'	Exercise can be going to the gym to improve your health such as to lose weight or it could be to make you physically fitter such as improving your strength
Performance	'How well a task is performed'	 When taking a free kick did you: Demonstrate a high level of performance Hit the ball with fluency and accuracy Did you make any mistakes

The relationship between health and fitness

Exercise improves fitness, an increase in fitness will improve performance. E.g. if you increase your strength you will be able to throw the shot-put further

Exercise improves health (physical, social, emotional)

- Physical exercise can make your heart bigger and stronger reducing the chance of coronary heart disease
- Social meet new friends at fitness classes or clubs
- Emotional exercise can reduce stress and anxiety



Components of fitness

When thinking of components of fitness think!

- What is it
- Who needs it
- Why is it important
- How does it affect performance

Cardiovascular fitness				
What	Who	Why		
'The ability to exercise the entire body for long periods of time without getting tired'	Performers who exercise over a long period of time such as: • games players • long distance runners • long distance rowers	They need good cardiovascular fitness to be able to maintain a high standard of performance throughout the race/match. without cardiovascular fitness they would tire easily which would affect their overall time and position in the race		







Muscular endurance			
What	Who	Why	
'The ability to exercise the voluntary muscles many times without getting tired'	Performers who exercise the same muscles for a long duration, such as: • cyclist (legs) • boxing (punching) • swimmer (arms & legs)	They need good muscular endurance to be able to maintain a high standard of performance throughout the race/match. without muscular endurance they would tire easily	







	Flexibility	
What	Who	Why
'The range of movement possible at a joint'	Performers need a wide range of movement to stretch/move into position, such as: • gymnasts • goal keepers • divers	They need good flexibility to be able to get into position without getting injured a gymnast and a diver may need good flexibility to perform complex movements whilst a goal keeper needs it to stretch to save a shot.







Reaction time				
What	Who	Why		
'The time taken to respond to a stimulus'	Performers who need to make quick decisions and movements, such as: • sprinters • badminton players • Rugby players	Sprinters need good reaction time to get a good start a rugby player needs good reaction time to catch a bad pass or a loose ball. Badminton players need to react when the shuttle is to return a shot. A stimulus can include: a ball, whistle, starters gun, opponent, error or a dangerous situation		







Speed Speed				
What	Who	Why		
'The amount of time it takes to perform a particular action or cover a particular distance'	Performers who need to win events with the quickest time, and also those that need to gain advantage over their opponents. Such as: • sprinters • long jumper • javelin thrower	Speed is needed in the legs when sprinting to get the fastest time possible, Speed is needed in the arm to throw the javelin as far as possible. Remember, speed is needed in all power events. Speed can gain an advantage over opponents by getting to the ball first in team sports		







Strength Strength			
What	Who	Why	
'The amount of force a muscle can exert against a resistance'	Performers that require a lot of muscular force in singular movements or contractions (not repeated) such as: • weight lifters • rugby players • Gymnasts	Strength is needed to create a large force this can help performers such as rugby player to bust through tackles to score a try it can help support your weight in gymnastics. Greater strength will also mean you can lift heavier weights in events that require it.	







Power				
What	Who	Why		
'Is the ability to do strength performances quickly' Power = Strength x Speed	Performers who use strength at speed. Events or activities that require explosive and intense movements, such as: • shot-put • football (shooting) • high jump	Power is needed when throwing the shot-put both speed and strength are needed to throw the shot further. Power is needed in the legs when shooting in football to make the ball travel faster. Power is needed in the legs to jump higher		







Agility Agility				
What	Who	Why		
'Is the ability to change position of the body quickly while maintaining control of the movement'	Performers who need to change direction quickly, this can be to avoid an opponent or to get into position to return a shot. Such as: • rugby (sidestep) • tennis • netball (marking)	Agility is needed to sidestep an opponent in rugby. You need to confuse the opponent by going one way then the other. To mark a player in netball you need to be able to change position quickly to stay close. Agility is needed in tennis to get from one side of the court to the other to return a shot.		







Balance				
What	Who	Why		
'Is the ability to retain the body's centre of mass above the base of support' (static or dynamic)	Performers who need to be able to keep steady to get the best result in performance. Such as: • gymnastics (static) • hammer throw (dynamic) • skiing (dynamic)	Performers need balance so they do not fall over. For example, in gymnastics when performing a balance (static) or travelling across the beam (dynamic). Balance is also needed when throwing the hammer so you do not step out the circle and skiing down a slope so you do not fall over.		








Coordination			
What	Who	Why	
'Is the ability to use two or more body parts together'	Performers who need to be controlled so the end result is efficient, smooth and effective. Such as: • archery (hands & eyes) • football (feet & eye) • tennis (hand & eye)	An archer uses hand/eye coordination in order to hit the target and score as many points as possible, a footballer uses foot/eye coordination to kick the ball accurately and a tennis player uses hand/eye coordination to strike the ball accurately	







Body Composition			
What	Who	Why	
'Is the relative ratio of fat mass to fat-free mass in the body'	Performers need different amounts of fat-free mass depending on the nature of the activity, such as: • long distance runner • Sprinter • Sumo wrestler	A long-distance runner needs to be light so they do not get weighed down, they need low fat and low muscle mass. A sprinter needs power for speed, they need high muscle mass and low fat. A sumo wrestler needs weight so they do not get pushed over, they need both high muscle and fat	







PAR-Q and Fitness Tests

PAR-Q		
What is it?	Why is it important?	Example questions
Physical Activity Readiness Questionnaire	It is designed to identify any potential health problems that mean exercise would not be recommended such as high blood pressure or heart disease	 What is your height What is your weight Family medical history (high blood pressure, heart disease) Do you smoke

When to use fitness testing?

- At the start of an exercise programme
- During the exercise programme (to monitor training)
- At the end of an exercise programme

Fitness
Tests
Why?

Reasons for fitness testing?

- Establish current fitness levels
- Identify strengths and weaknesses
- Using information to plan a relevant fitness programme
- Help set SMART targets
- Check for improvements since

Cardiovascular Fitness tests

Used for endurance activities such as games players, long distance runners/swimmers

12-minute cooper run test



- Run for 12 minutes
- Calculate the distance ran
- Compare your result to a ratings chart

12-minute swim test



- Swim for 12 minutes
- Calculate the distance swam
- Compare your result to a ratings chart

Harvard step test



- Step up and down onto bench
 (33cm for females 40cm for males)
- Continue for 5 minutes (1 step every 2 seconds)
- When finished take your heart rate for 30 seconds every minute for 3 minutes and add the three heart rates up
- Complete the following calculation: 100×300 (seconds) divided by the sum of the three heart rates
- Compare your result to a rating s chart

Strength Fitness test

Used where strength is important such as rock climbing, boxing and rugby (grip strength only measures strength in the forearm and hand but is a general indicator of an individual's strength)

Grip Dynamometer



- Adjust the grip to fit your hand
- Keep your arm beside and at a right angle to body
- Squeeze your hand as hard as you can
- Compare your result to a ratings chart

Flexibility Fitness test

Used where flexibility is important such as gymnasts, divers, dancers

Sit and reach test

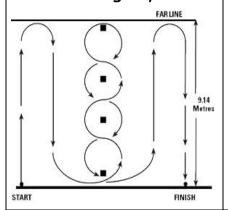


- Sit with the legs straight and soles of feet flat against the box
- Palms face down one on top of the other
- Stretch and reach as far as possible
- Record the distance reached
- Compare your result to a ratings chart

Agility Fitness test

Used where agility is important such as basketball, rugby, badminton

Illinois agility run



- Lie face down on the floor
- Run the course as fast as you can
- Record the time taken
- Compare your result to a ratings chart

Speed Fitness test

Used where speed is important such as sprinters, rugby, hockey

30-meter sprint



- Run 30 metres as fast as you can
- Record the time taken
- Compare your result to a ratings chart

Power Fitness test

Used where power is important such as sprinters, rugby, javelin

Vertical jump test



- Stand side onto a wall with feet flat on the floor
- Mark the highest point where the tips of your fingers can reach
- Holding a piece of chalk jump as high as you can
- Mark the wall on the top of the jump
- Measure the difference between the first and second chalk marks
- Compare your result to a ratings chart

Muscular Endurance Fitness tests

Used where muscular endurance is important such as running, cycling, swimming

One-minute press-up test





- Lie face down, flat on a mat
- Push up extending your arms until straight
- Lower until arms are 90°
- Push up again
- Complete as many as you can in one minute
- Compare your result to a ratings chart

One-minute sit-up test



- Lie on a mat, knees bent, feet flat on the floor
- Place arms across the chest hands on opposite shoulders
- Sit up until back is at 90° Then return to start position
- Complete as many as you can in one minute
- Compare your result to a ratings chart

Interpreting fitness test results

You need to be able to collect and interpret data from fitness tests and analyse and evaluate the results against normative data tables

Key terms	
Normative data	The name given to the rating charts you use to determine test results
Test protocol	How the test is carried out
Raw data	The score from the fitness test result
Interpret	Using the data tables to provide a rating of your fitness
Analyse	Break down the information to determine where your strengths/weaknesses are based on the test results
Evaluate	Make a judgement based on looking at the impact of training

Example

Below is a table showing a normative table for the Illinois agility run. All you have to do is locate sex and the rating from a time. For example, a female scored a time of 17.4 seconds (she has above average agility)

-		
Rating	Males (seconds)	Females (seconds)
Excellent	< 15.2	< 17.0
Above Average	15.2 - 16.1	17.0 - 17.9
Average	16.2 - 18.1	18.0 - 21.7
Below Average	18.2 - 19.3	21.8 - 23.0
Poor	> 19.3	> 23.0

Principles of Training			
Topic Number	Description	Pre Revision	Post revision
3.3.1	Planning training using the principles of training:		
3.3.2	Factors to consider when deciding the most appropriate training methods and training intensities for different physical activities and sports (fitness/sport requirements, facilities available, current level of fitness)		
3.3.3	The use of different training methods for specific components of fitness, physical activity and sport:		
Areas of	f Strength		
Areas 1	o revise		

Principles of Training

For training to be successful it is important that you do not train too little or too hard. It is important that the training is right for each person, and it will help them to improve. In order to make sure this happens you need to apply the principles of training.

SPORRIO

Principle	Explanation	Application
F.I.T.T	F = Frequency (how often) Intensity = How hard Time = How long Type = Type of training	F= I train 3 times per week I = 3 sets of 8 repetitions of 15kg (bicep curls) T = I train for 60 minutes T = I use circuit training
Individual Needs	Everybody is different and has different needs. It is important to match training to the requirements of the individual	Ronaldo is a professional football he trains 5 days per week. John plays Sunday league and trains once per week
Reversibility	Just as fitness improves with training it can decline if you stop training.	Reversibility can be caused by lack of training or injury
Specificity	This means that training must match the requirements of the activity so that the right muscles and body systems are adapted	A sprinter should train for speed A rower should train using a rowing machine not a treadmill
Thresholds of Training	To improve fitness, you should train within your target zone. Your target zone will depend on the intensity of your activity Aerobic = 60 - 80% of max HR Anaerobic = 80 - 90% of max HR	Running a 10k is an aerobic activity. I will therefore train in my aerobic training zone of 60 - 80% of my max heart rate
Overtraining	This means doing too much training. This can lead to injury and prevent improvement. Rest, duration of session and the intensity are important when training	Training everyday does not allow rest for recovery and adaptations
Progressive Overload	Gradually increasing the amount of working training so that fitness gains occur, but without the risk of injury	Week 1 = run 10 minutes Week 2 = run 15 minutes

Thresholds of Training

Aerobic training zone = 60 - 80% of max HR

Anaerobic training zone = 8 - 90% of max HR

The Karvonen Formula

Maximum Heart rate = 220 - age

Worked example

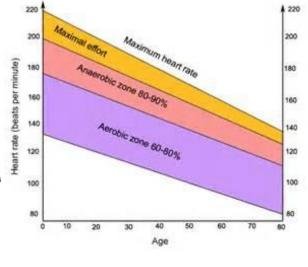
John is 16 years old

His maximum heart rate = 220 - age = 204 bpm

Aerobic training zone = 60 -80 %

 $60\% = 60 \times 204 \div 100 = 122$ bpm

 $80\% = 80 \times 204 \div 100 =$ **163 bpm**



Training Methods

Continuous Training

Characteristics:

- Is aerobic
- Has no breaks or rest (20 minutes or more)
- Sub-maximal exercise
- Improves cardiovascular & muscular endurance

Benefits/Advantages:

- No equipment or facilities
- Has many health benefits (CHD)

Disadvantages:

- Boring
- No change of pace
- Can cause impact injuries

Sports or Activities:

Long distance running, swimming, cycling



Fartlek Training

Characteristics:

- Form of continuous training
- Varies in pace and terrain
- Aerobic & Anaerobic (jogging & sprinting)
- Improves cardiovascular fitness & muscular endurance

Benefits/Advantages:

- No equipment or facilities
- Change of pace can be more interesting

Disadvantages:

- High intensity can be avoided
- A safe route may be hard to find

Sports or Activities:

Netball, Hockey, Rugby, Basketball (Matches the fitness demands of a game)



Plyometric Training

Characteristics:

- High Intensity
- Short duration
- Breaks between sets (exercises)
- Involves jumping/bounding
- Improves power (speed & strength)

Benefits/Advantages:

- Develops power quickly
- No equipment

Disadvantages:

• Can cause injury due to high intensity

Sports or Activities:

Volleyball, basketball, hurdles



Weight/Resistance Training

Characteristics:

- Form of interval training
- Involves reps and sets
- Weight provides the resistance
- Can be completed with free or fixed weights
- Improves strength, power and muscular endurance

Benefits/Advantages:

• Can target specific areas of the body

Disadvantages:

- Equipment can be expensive
- Can cause injury with poor technique
- Need to have a spotter with free weights

Sports or Activities:

Weight lifting, rugby, shot-put Tennis (muscular endurance)



Circuit Training

Characteristics:

- Contains a number of stations
- Stations are organised in a circuit
- Stations can be skill or fitness based
- Can be aerobic or anaerobic
- Intensity is measure by time repetitions or number of circuits
- Can develop all the components of fitness

Benefits/Advantages:

- Variety of stations generates interest
- Can work on skill or fitness
- Can easily be adapted for the individual

Disadvantages:

- Equipment can be costly
- Can be time consuming to set up

Sports or Activities:

Circuit training can be adapted to all sports and activities



Interval Training

Characteristics:

- High intense exercise followed by periods of rest to allow for recovery
- Usually anaerobic but can be aerobic
- Interval can be used on an athletics track, in a circuit or through weight training
- Improves speed but can be adapted to improve cardiovascular and strength

Benefits/Advantages:

- Can be used to improve health and fitness (aerobic & anaerobic)
- No equipment is needed

Disadvantages:

- Can be repetitive and boring
- Need to plan and keep track of sets

Sports or Activities:

Usually for speed such as sprinters and swimmers (it can be adapted to other sports with justification)



Fitness Classes

Aerobics

Fitness:

• Cardiovascular fitness

Characteristics:

- Involves continuous activity between
 30 60 minutes
- Examples include step and aqua aerobics



Body Pump

Fitness:

- Muscular endurance
- Strength

Characteristics:

- Moderate to high intensity
- Lots of repetitions & uses barbells
- Targets all areas of the body



Pilates

Fitness:

- Flexibility
- Balance
- Strength

Characteristics:

- Exercises done on a mat
- Uses resistance
- Focuses on core strength



Yoga

Fitness:

- Flexibility
- Balance
- Strength

Characteristics:

- Exercise don on a mat
- Include relaxation & breathing technique



Spinning

Fitness:

- Cardiovascular fitness
- Muscular endurance

Characteristics:

- Continuous cycling to music
- An instructor motivates
- Pace and intensity changes throughout the session



	Long Term Effects of Exercise		
Topic Number	Description	Pre Revision	Post revision
3.4.1	Long-term effects of:		
3.4.2	Long-term training effects:		
3.4.3	Long-term training effects and benefits: Muscular-Skeletal system • increased bone density, • increased strength of ligaments and tendons • muscle hypertrophy The importance of rest for adaptations to take place, and time to recover before the next training session		
3.4.4	Long-term training effects and benefits: Cardio-Respiratory System decreased resting heart rate faster recovery increased resting stroke volume maximum cardiac output increased size/strength of heart, increased capillarisation increase in number of red blood cells, drop in resting blood pressure due to more elastic muscular wall of veins and arteries increased lung capacity/volume and vital capacity increased number of alveoli increased strength of diaphragm and external intercostal muscles		

Areas of Strength		
Areas to revise		

The long-term effects of exercise

Regular exercise has many benefits on health on the cardiovascular system they include:

- Reduced chance of stroke
- Reduced chance of coronary heart disease
- Reduced chance of type II diabetes

Cardiovascular System		
Adaptation	Explanation	
 Increased elasticity of the muscular wall of veins and arteries Reduced resting blood pressure 	An increase in the elasticity of veins and arteries means that you will lower your blood pressures and have less chance of developing coronary heart disease	
 Increase in size and strength of the heart (cardiac hypertrophy) Increase in resting stroke volume Lower resting heart rate Increase in maximum cardiac output 	An increase in the size and strength of the heart allows more blood to be ejected from the heart in one beat (stoke volume) Because the heart can pump more blood per beat the amount of times the heart beats per minute at rest reduces. Because the heart is bigger and stronger, when exercising the heart can pump more blood around the body per minute (cardiac output). The more blood that can be pumped around the body means that the blood can carry more oxygen to the working muscles and remove carbon dioxide	
	Cardiac Output = Stroke Volume × Heart rate	
 Increased capillarisation Increased number of red blood cells Faster recovery rate 	More capillaries allow more oxygen to get into the blood and into the working muscles. It also allows carbon dioxide to be removed. An increase in red blood cells allows the blood to carry more oxygen to the working muscles Because the heart is bigger and more efficient we can recover quicker after exercise	

Respiratory System		
Adaptation	Explanation	
Increased number of alveoliIncreased strength	All the adaptations to the respiratory system allow more oxygen can be breathed in and transported to the working muscles	
of intercostal muscles Increased strength	More alveoli mean that more oxygen can be exchanged between the alveoli and the capillaries and more carbon dioxide can be removed.	
of the diaphragmIncreased tidal volume	An increase in the diaphragm and intercostal muscles means that more space is created for the lungs to fully inflate	
• Increased vital capacity	An increase in tidal volume and vital capacity allows more oxygen to be taken into the lungs and more carbon dioxide can be removed	

Skeletal System		
Adaptation	Explanation	
Increased bone density	Weight bearing activities lead to stronger bones, stronger bones mean that you are less chance of breaks/fractures. There is also less chance of osteoporosis	
Stronger ligaments and tendons	Stronger ligaments and tendons mean that joints are more stable so you are less likely to dislocate or an overuse injury of the tendon such as golfer elbow	

	Muscular System
Adaptation	Explanation
 Aerobic adaptations Hypertrophy of slow twitch fibres Increased myoglobin content Increased size of 	Slow twitch muscle fibres will get bigger through aerobic exercise, muscular endurance will improve An increase in myoglobin means that more oxygen can get to the working muscles for aerobic exercise An increase in mitochondria allows us to produce more
 Increased size of mitochondria Anaerobic adaptations Hypertrophy of fast twitch fibres Increased strength 	Fast twitch muscle fibre will get bigger allowing more strength and power for anaerobic activities An increase in strength allows us to produce more force in anaerobic activities
Increased tolerance to lactic acid	An increase in tolerance to lactic acid allows to muscles to carry on exercising at a high intensity without getting tired

	How to Optimise Training and Prevent	Injury	
Topic Number	Description	Pre Revision	Post revision
3.5.1	The use of a PARQ to assess personal readiness for training and recommendations for amendment to training based on PARQ		
3.5.2	 Injury prevention through: correct application of the principles of training to avoid overuse injuries correct application and adherence to the rules of an activity during play/participation use of appropriate protective clothing and equipment; checking of equipment and facilities before use all as applied to a range of physical activities and sports 		
3.5.3	 Injuries that can occur in physical activity and sport: Concussion Fractures Dislocation Sprain torn cartilage and soft tissue injury (strain, tennis elbow, golfers elbow, abrasions) 		
3.5.4	RICE (rest, ice, compression, elevation)		
3.5.5	Performance-enhancing drugs (PEDs) and their positive and negative effects on sporting performance and performer lifestyle, including: • anabolic steroids • beta blockers • diuretics • narcotic analgesics • peptide hormones (erythropoietin (EPO)) • growth hormones (GH)) • stimulants • blood doping		

Areas of Strength		
Areas to revise		

<u>Injuries</u>

Injury prevention

Injury prevention	Explanation
PAR-Q	Identify potential health risks such as high blood pressure
Allow recovery time	Prevent overuse injuries by allowing time to rest and recover
Warm-up	Increases elasticity of muscles
Use correct clothing	Clothing can protect different parts of our body
Apply the rules	Rules are there to protect performers from injury
Use correct equipment	Equipment should be checked and appropriate for the age group
Check Equipment	Equipment should be checked so that faulty or inappropriate does not cause injury
Check facilities	Facilities should be checked and to remove obstacles from the playing area
Apply principles of training	Ensure you use progressive overload and are working at the correct intensity and allow rest
Balanced competition	Competition should be balanced in age, weight, skill and sex.



Application of injury prevention

Correct Clothing

Player wears a gum-shield to protect their teeth

Warm-Up

Player warms up before they play to ensure the elasticity of muscle so they are less likely to pull or stain them

Check Equipment

When playing plays
must check the correct
equipment such as
padded goal posts. The
padded posts reduce
the chance of injury if
a player runs or fall
into them

Check Facilities

Before you play
obstacles such as
broken glass should
be removed from the
pitch

PAR-Q

Before the player trains they will fill in a PAR-Q to highlight any health problems

Allow Recovery Time
After the match the
player will rest to
allow recovery and
adaption. This
prevents overuse
injuries

Apply the Rules

Player are not allowed to tackle above the shoulder this prevents injuries to the head such as concussion

Use Correct Equipment

Players should use the correct sized and weight of ball to reduce the chance of injury

Balanced Competition Player will only play against his own age,

sex, ability

Apply Principles of Training

Players should use the correct sized and weight of ball to reduce the chance of injury

Identify risks in sport: In rugby possible injuries include: Broken nose Grazes Concussion Dislocation Cuts fracture Bruising Whiplash

Fractures

	Frac	tures	
Compound	Simple	Greenstick	Stress
		St.	
Compound or open fractures are when the bone is broken and causes the skin to break Simple or closed fractures are when the bone is broken but does not break the skin		Greenstick fractures is where the bone breaks at one side and bends on the other. They are common in cildren	Stress fractures is where there is a small crack in the bone usually casused through overuse
Sym	toms	Trea	tment
PainBruisingSwellingMisshapen limb			dby a doctor who will e is properly aligned il it has healed

A fracture is cause when a force on the bone is greater than the bone iself. A fracture can be caused by a tackle in football, or falling from a height in basketball

Concussion and Dislocation

Concussion Treatment **Symtoms** Concussion is a mild Seek medical advice head/brain injury. It is Confusion and monitor closely caused by a blow to the Dizziness to make sure the head or by whiplash Unconsciousness symptoms do not get shaking the brain inside Nausea worse the skull

Concussion is common in contact sports such as rugby when getting tackled, it can also be caused in cycling where falling off the bike

Dislocation



Dislocation is where one of the bones at a joint comes out of place, e.g. shoulder, knee finger

Symtoms

- Pain
- Misshapen joint
- Swelling

Treatment
Seek medical advice
because of possible
damage to

surrounding nerves

Dislocations are often caused by a fall or a blow to the area. The shoulder can become dislocated in a rugby tackle or the finger in cricket when catching the ball

Injuries at joints and soft tissue injuries

Sprain



A sprain is a soft tissue injury where some of the fibres of the ligament are torn

Symtoms

- Pain
- bruising
- Swelling

Treatment

- Rest
- Ice
- Compression
- Elevation

A sprain can occur during a twisting or overstretching the joint

Strain



Strains are a soft tissue injury and is a stretch or tear to the muscle. Sometimes known as a pulled muscle

Symtoms

- Pain
- bruising
- Swelling

Treatment

- Rest
- Ice
- Compression
- Elevation

A strain occur due to overstretching

Tennis/Golfers Elbow



Tennis elbow is a joint injury where the tendons are inflamed pain is felt on the outside of the elbow

Tennis elbow is a joint injury where the tendons are inflamed pain is felt on the inside of the elbow

Symtoms

- Pain
- Swelling

Treatment

- Rest
- Ice
- Compression
- Elevation

Tennis and golfers elbow are caused by overuse

Torn Cartilage



Cartilage act as cushion at the ends of bones. Torn cartilage is an injury where small tears appear in the cartilage

Symtoms

- Pain
- Swelling
- Stiffness at the joint

Treatment

Rest and strengthening exercises

Torn cartilage can happen when you twist forcefully, sudden impact/stopping

Abrasions



Abrasions are minor injuries to the skin and include cuts and grazes

Symtoms

- Pain
- Swelling

Treatment

Abrasions must be cleaned and covered with a sterile dressing, pressure should be applied if bleeding

Abrasions can occur in any activity due to a knock or a fall

R.I.C.E.



Do not use the injured area, allowing time to heal and to prevent further damage



The cold from the ice will help reduce swelling and pain by constricting the blood vessels. Do not apply ice direct onto the skin and not for too long



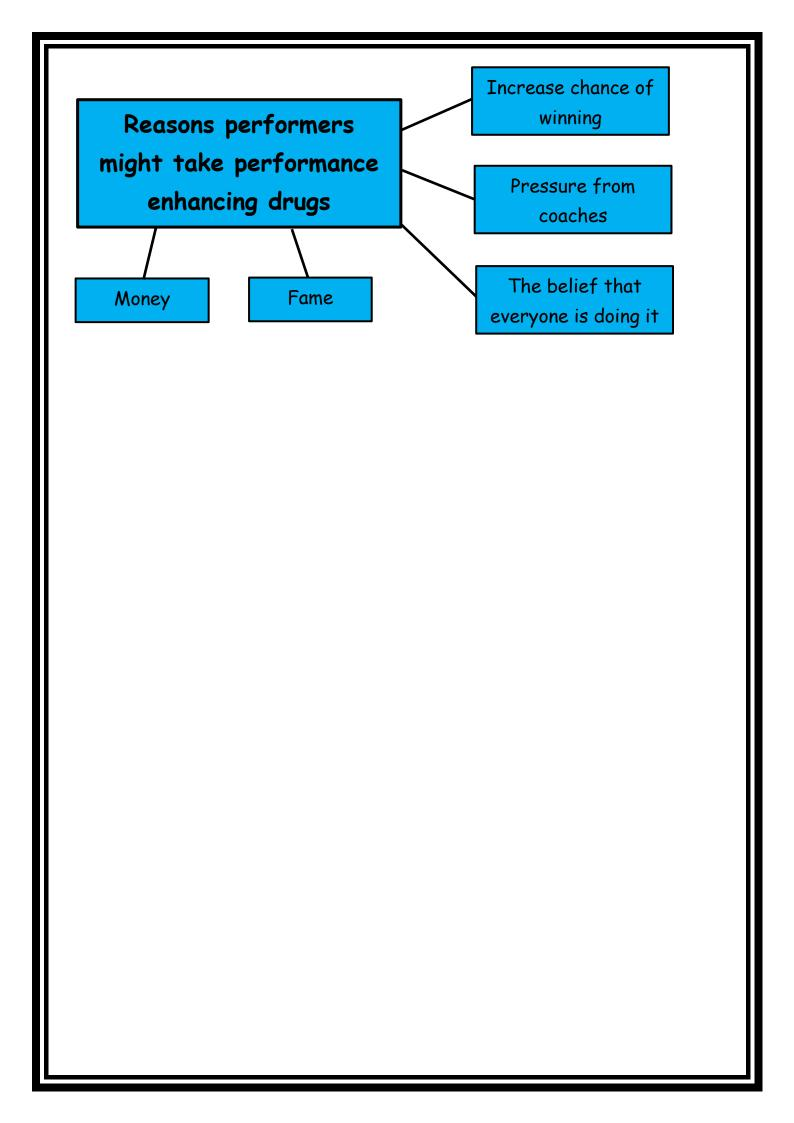
Apply a bandage to the area to help reduce swelling and provide support. Make sure the bandage is not too tight



Keep the effected area raise to reduce swelling by reducing the blood flow

Performance enhancing drugs

Drug		Effect on performance	Health risks	Who might take
Anabolic Steroids		allows performers to train longer and harder It increases protein synthesis helping develop lean muscle mass Speeds up recovery time	 Liver damage CHD Testicular atrophy Infertility Skin problems Mood swings Aggression baldness 	Activities that require power: • Sprinters • Rugby players • Weight lifters • Boxers
Beta Block	(ers	Beta blockers slow heart rate and reduce anxiety and allow the performer to remain calm	Disturbance of sleepTirednessLower blood pressureSlowing of heart rate	Activities that require precision • Archery • Diving • Shooting
Diuretics		Diuretics achieve quick weight loss (fluids). They also mask other drugs making them harder to detect	DehydrationNausea/headachesHeart/kidney failure	Activities with weight categories • Boxing • Jockey • Drug cheats
Narcoti Analgesi		Narcotic analgesics increases the performers pain threshold so can mask injuries, also give a feeling of invincibility	 Nausea/vomiting Anxiety/depression Kidney/liver damage Addiction Risk further injury 	Any sport that a performer is injured or Boxers Sprinters
Peptide Hormones	EPO	Erythropoietin (EPO) Can increase red blood cell production increasing O ₂ delivery Human Growth Hormone	 Blood thickness Blood clots Strokes Heart attack Arthritis 	Aerobic events e.g. long distance: • Running • Cycling Strength events
Stimulants		Helps muscle mass and burns fat Stimulants increase alertness, reduce tiredness and increase	 Heart failure Abnormal feet/hands Insomnia Anxiety Aggression 	 Weightlifting Sprinting Alert/aggressive sports/activities Rugby
Blood Doping		heart rate Blood doping is when Blood is put into a performers body prior to an event (more red blood cells = more O ₂)	 Irregular heart rate Infection Blood clots Stroke HIV/hepatitis Deep vein thrombosis 	 boxing Aerobic events e.g. long distance: Running cycling



	Effective use of Warm up & Cool down							
Topic Number	Description	Pre Revision	Post revision					
3.6.1	The purpose and importance of warm-ups and cool downs to effective training sessions and physical activity and sport							
3.6.2	Phases of a warm-up and their significance in preparation for physical activity and sport							
3.6.3	Activities included in warm-ups and cool downs							
Areas of	f Strength							
Areas i	to revise							

Warm-up

A warm-up has three phases:

Warm-up

Phase 1 Pulse raiser

To raise the heart rate and speed up oxygen delivery to the working muscles. E.g. jogging a lap of the pitch

Phase 2 Stretching

Stretching the muscles and soft tissues you are about to use increases their elasticity and range of movement

Phase 3 Drills

These are more intense practices relating to the main session, such as dribbling if you are playing basketball

Why we warm-up

To physical and mentally prepare for exercise

To increase oxygen delivery to the working

Increase temperature of muscles, tendons, and ligament. Reducing the chance of injury

Increase flexibility which will aid performance

Cool-down

A cool-down has two phases:

Cool-down

Phase 1 Light exercise

e.g. slow jogging at a much lower intensity you have been working

Phase 1 Stretching

Stretch the muscles you have used in the main activity

Why we cool-down

The removal of lactic acid

The removal of carbon dioxide

Bring heart
and breathing
rate slowly
back to
resting

Helps avoid dizziness due to blood pooling

Improves flexibility

A cool down is **NOT** designed to prevent injury it is to return the body to its resting levels

	Use of Data							
Topic Number	Description Pre Post Revision revision							
4.1.1	Develop knowledge and understanding of data analysis in relation to key areas of physical activity and sport							
4.1.2	Demonstrate an understanding of how data is collected in fitness, physical and sport activities – using both qualitative and quantitative methods							
4.1.3	Present data (including tables and graphs)	Present data (including tables and graphs)						
4.1.4	Interpret data accurately							
4.1.5	Analyse and evaluate statistical data from their own results and interpret against normative data in physical activity and sport							
Areas of	f Strength							
Areas i	ro revise							

The use of data

Data can be collected in many ways.

- Data can be collected on the quality that you see, e.g. how well a skill is performed (qualitative)
- Data can be collected based on numbers e.g. how many press-ups completed (quantitative)

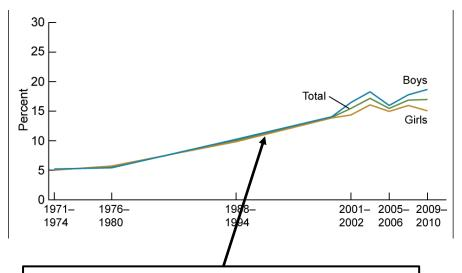
Use of data

Below is a table showing lots of data in normative table of a 12-minute cooper run test. There are lots of number but all you have to do is locate the age group and the score. For example, a 17-year-old scored 1750m \searrow

Age	Excellent	Above Average	Average	Below Average	Poor
13-14	>2000m	1900-2000m	1600-1899m	1500-1599m	<1500m
15-16	>2100m	2000-2100m	1700-1999m	1600-1699m	<1600m
17-20	>2300m	2100-2300m	1800-2099m	1700-1799m	<1700m
20-29	>2700m	2200-2700m	1800-2199m	1500-1799m	<1500m
30-39	>2500m	2000-2500m	1700-1999m	1400-1699m	<1400m
40-49	>2300m	1900-2300m	1500-1899m	1200-1499m	<1200m
>50	>2200m	1700-2200m	1400-1699m	1100-1399m	<1100m

Trends

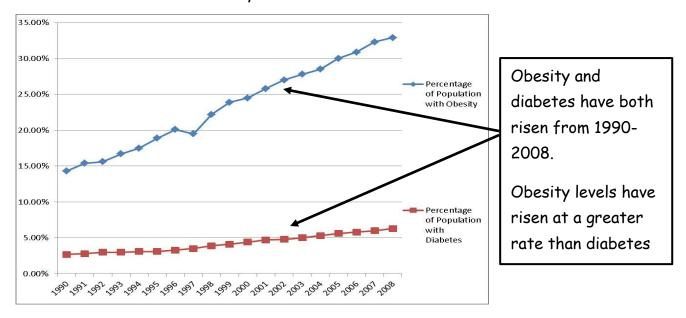
Below is a graph showing trends in obesity of young children aged 2-19. You will need to analyse the date and identify the trends in data.



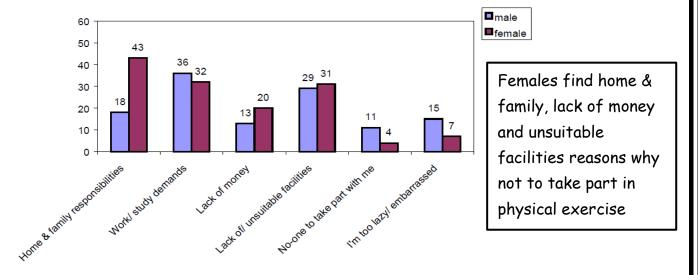
The overall trend is that obesity is rising steadily from 1971-1974 to 2009-2010. It has risen from 5% to 15%. Boys are more obese than girls.

Graphs and Charts

Some information that happens over time will be represented as a line graph, such as the correlation between obesity and diabetes over time. See below



In information that compares different categories of data may be represented in a bar graph, such as the reason why males and female don't take part in physical activity.



If you are trying to compare parts of a whole you may use a pie chart such as a pie chart to show the percentage of women who are active, fairly active and inactive.



Apply your Knowledge

- Health and fitness
- Principles of training
- Long term effects of training
- How to optimise training and prevent injury
- Effective use of warm-up and cool-down
- Use of data

1. Define the fo	_				
Exercise:					
Performance: _					
2. Explain how f	flexibility is im	portant to l	ooth the perf	ormers below	? (4 marks)
				13	
3. Explain how t	ooth static and	l dynamic bo	alance are use	d in gymnasti	cs? (4 marks)

4. Explain the importance of body composition to both the athletes below (4 marks)





5.	What	is a	PARQ	and	why	is	it	important?	(2	marks)
----	------	------	------	-----	-----	----	----	------------	----	--------

- 6. Explain why fitness testing is important? (3 marks)
- 7. Complete the table below? (5 marks)

Component of fitness	Fitness Test
Cardiovascular	
	Illinois Run
Speed	
	Vertical Jump
Muscular Endurance	

8. What type of muscle fibre is the mo your answer? (4 marks)	st important to a marathon runner, explain

- 9. Below shows normative data for the 12-minute cooper run. Compare both John's and Holly's results? (3 marks)
 - John is 16 and scored 2400m
 - Holly is 27 and scores 2300m

Age		Very good	Good	Average	Bad	Very bad
13-14	М	2700+ m	2400 - 2700 m	2200 - 2399 m	2100 - 2199 m	2100- m
13-14	F	2000+ m	1900 - 2000 m	1600 - 1899 m	1500 - 1599 m	1500- m
45.40	М	2800+ m	2500 - 2800 m	2300 - 2499 m	2200 - 2299 m	2200- m
15-16	F	2100+ m	2000 - 2100 m	1700 - 1999 m	1600 - 1699 m	1600- m
47.00	М	3000+ m	2700 - 3000 m	2500 - 2699 m	2300 - 2499 m	2300- m
17-20	F	2300+ m	2100 - 2300 m	1800 - 2099 m	1700 - 1799 m	1700- m
00.00	М	2800+ m	2400 - 2800 m	2200 - 2399 m	1600 - 2199 m	1600- m
20-29	F	2700+ m	2200 - 2700 m	1800 - 2199 m	1500 - 1799 m	1500- m
30-39	М	2700+ m	2300 - 2700 m	1900 - 2299 m	1500 - 1899 m	1500- m
30-39	F	2500+ m	2000 - 2500 m	1700 - 1999 m	1400 - 1699 m	1400- m
40-49	М	2500+ m	2100 - 2500 m	1700 - 2099 m	1400 - 1699 m	1400- m
40-49	F	2300+ m	1900 - 2300 m	1500 - 1899 m	1200 - 1499 m	1200- m
E0.	М	2400+ m	2000 - 2400 m	1600 - 1999 m	1300 - 1599 m	1300- m
50+	F	2200+ m	1700 - 2200 m	1400 - 1699 m	1100 - 1399 m	1100- m

	F	2200+ m	1700 - 2200 m	1400 - 1699 m	1100 - 1399 m	1100- m
-						

 7 stations 40 seconds on each station 2 circuits 1-minute rest after each circuit From the information above, explain three ways John could use progressive overload in next week's session? (3 mark) 		individual needs. Give examples of both? (4 marks)
 7 stations 40 seconds on each station 2 circuits 1-minute rest after each circuit From the information above, explain three ways John could use progressive overload in next week's session? (3 mark) 2. Megan is 20 years old, Using the Karvonen formula work out her aerobic training 	_	
 7 stations 40 seconds on each station 2 circuits 1-minute rest after each circuit From the information above, explain three ways John could use progressive overload in next week's session? (3 mark) 2. Megan is 20 years old, Using the Karvonen formula work out her aerobic training 	_	
 7 stations 40 seconds on each station 2 circuits 1-minute rest after each circuit From the information above, explain three ways John could use progressive overload in next week's session? (3 mark) 2. Megan is 20 years old, Using the Karvonen formula work out her aerobic training 		
 40 seconds on each station 2 circuits 1-minute rest after each circuit From the information above, explain three ways John could use progressive overload in next week's session? (3 mark) 2. Megan is 20 years old, Using the Karvonen formula work out her aerobic training 		
 7 stations 40 seconds on each station 2 circuits 1-minute rest after each circuit From the information above, explain three ways John could use progressive overload in next week's session? (3 mark) 2. Megan is 20 years old, Using the Karvonen formula work out her aerobic training 		
 7 stations 40 seconds on each station 2 circuits 1-minute rest after each circuit From the information above, explain three ways John could use progressive overload in next week's session? (3 mark) 2. Megan is 20 years old, Using the Karvonen formula work out her aerobic training 		
 7 stations 40 seconds on each station 2 circuits 1-minute rest after each circuit From the information above, explain three ways John could use progressive overload in next week's session? (3 mark) 2. Megan is 20 years old, Using the Karvonen formula work out her aerobic training 	_	
 7 stations 40 seconds on each station 2 circuits 1-minute rest after each circuit From the information above, explain three ways John could use progressive overload in next week's session? (3 mark) 2. Megan is 20 years old, Using the Karvonen formula work out her aerobic training 		
 7 stations 40 seconds on each station 2 circuits 1-minute rest after each circuit From the information above, explain three ways John could use progressive overload in next week's session? (3 mark) 2. Megan is 20 years old, Using the Karvonen formula work out her aerobic training 		
 7 stations 40 seconds on each station 2 circuits 1-minute rest after each circuit From the information above, explain three ways John could use progressive overload in next week's session? (3 mark) 2. Megan is 20 years old, Using the Karvonen formula work out her aerobic training 		
 7 stations 40 seconds on each station 2 circuits 1-minute rest after each circuit From the information above, explain three ways John could use progressive overload in next week's session? (3 mark) 2. Megan is 20 years old, Using the Karvonen formula work out her aerobic training 	1	Table is a supposed aircruit tradicinal analysts and least supple has did.
 40 seconds on each station 2 circuits 1-minute rest after each circuit From the information above, explain three ways John could use progressive overload in next week's session? (3 mark) 2. Megan is 20 years old, Using the Karvonen formula work out her aerobic training 	1.	_
 2 circuits 1-minute rest after each circuit From the information above, explain three ways John could use progressive overload in next week's session? (3 mark) 2. Megan is 20 years old, Using the Karvonen formula work out her aerobic training 		
1-minute rest after each circuit From the information above, explain three ways John could use progressive overload in next week's session? (3 mark) 2. Megan is 20 years old, Using the Karvonen formula work out her aerobic training		
From the information above, explain three ways John could use progressive overload in next week's session? (3 mark) 2. Megan is 20 years old, Using the Karvonen formula work out her aerobic training		
overload in next week's session? (3 mark) 2. Megan is 20 years old, Using the Karvonen formula work out her aerobic training		1-minute rest after each circuit
2. Megan is 20 years old, Using the Karvonen formula work out her aerobic training		From the information above, explain three ways John could use progressive
		overload in next week's session? (3 mark)
2. Megan is 20 years old, Using the Karvonen formula work out her aerobic training threshold? (5 marks)		
	_	
	_	
	2	Manage is 20 years and I lains the Kamagaga farmula words and have associated training
Threshold? (5 marks)	۷.	
		Threshold? (5 marks)
	_	

Design o	a 6-station circuit training session for long jumper below? (4 marks)
	Circuit Training
Justify	your choice of stations? (3 marks)

3.	Regular aerobic exercise will lead to adaptations of the cardiovascular system. Explain the health benefits of these adaptations? (3 marks)
9.	Name two long term effects of exercise on the respiratory system. Explain how these adaptations improve performance? (4 marks)
О.	Explain four ways injury can be prevented through personal readiness during a
О.	Explain four ways injury can be prevented through personal readiness during a game of American football? (4 marks)
	game of American football? (4 marks) Kayaking can be a dangerous sport, explain two ways in which injury can be

23. Why may a boxer take diure health risks associated with	
24. Using the pictures below, no drug would affect their per	ame a performing enhancing drug and describe how the formance? (8 marks)
	Drug:
	Effect on Performance:
	Drug:
	Effect on Performance:
	Drug:
THE	Effect on Performance:
XEINOA	Drug:
	Effect on Performance:

25.	Give two reasons why a performer may be tempted to take performance enhancing drugs (2 marks)
26.	What is blood doping and explain what effect does it has on performance? (4 marks)
27.	Name the three phases of a warm-up (3 marks)
28.	Give three reasons why we warm-up (3 marks)
29.	Give two reasons why we cool-down (2 marks)
Wryou	You are now going to use your revision notes to mark your work Fill in any incorrect answers in Green pen Give yourself a score ite a short post it note about r knowledge at this stage of aponent 1 and what you need to to improve!